

Digital Lucky Draw Program UI/UX PresentationBy Sales & Marketing Department



Project Overview

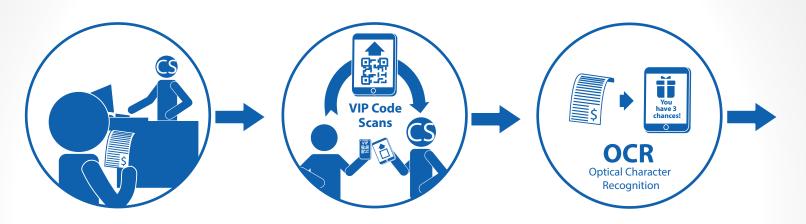


- ► Tenical Details
 - Language: 3 languages (TC/SC/EN)
 - Theme Design Customization & Reusability: Yes
 - Customer Data Storage: NY Server
- Lucky Draw Enrollment Procedures
 - Lucky Draw Invoice Eligibility Check: Automatically scanned and validate
 - Lucky Draw Data Entry (Name, ID & Phone Number): Manual or VIP membership integration (Autofill)
 - VIP membership app record: yes
- Luckydraw Procedures
 - Methodology: Digital/Random
- Development Time Frame and Budget
 - UI/UX developed by NYH digital team
 - Leadtime: 2-3 Months
 - Estiamted Programing Development Budget: HKD290,000 (USD 37,000)

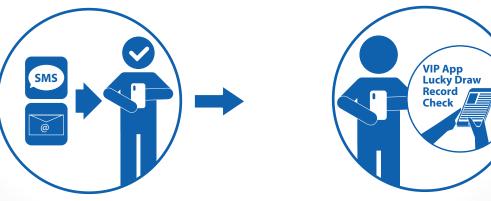
User Experience



Registration-App Integration



- 1. Queue at CS counter with receipt.
- 2. CS scans eVIP membership UPC/QR or enters customer info at counter
- 3. App based automatic eligibility validation.



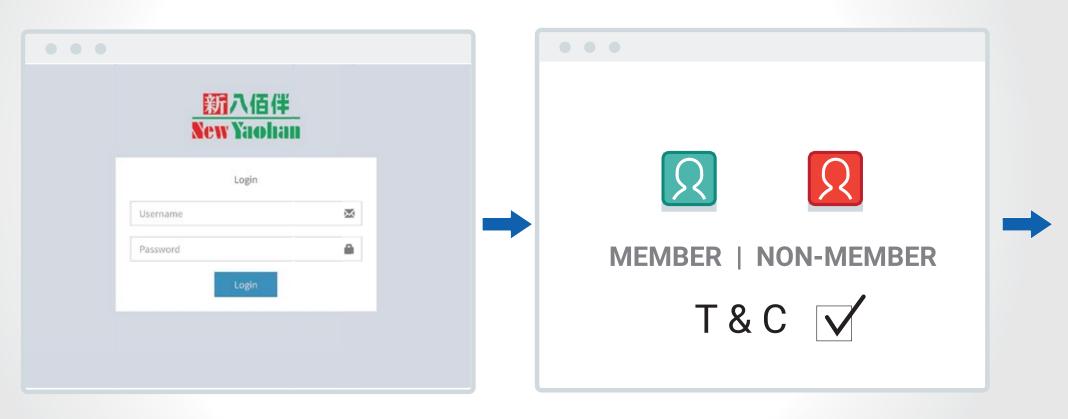
4. Confirmation throught email or SMS.

5. Lucky draw record check on our VIP membership app or website



USER LOGIN

ENTRY SELECT

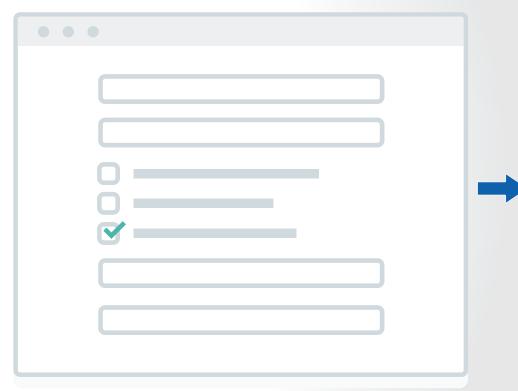




MEMBER



NON-MEMBER

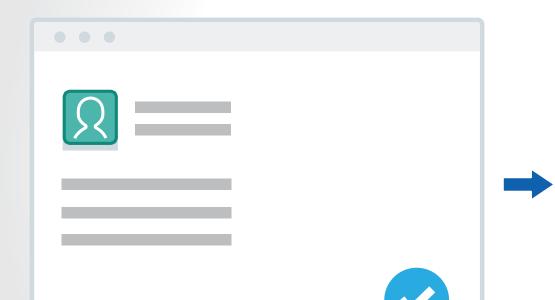


Non-member database re-entry search by:

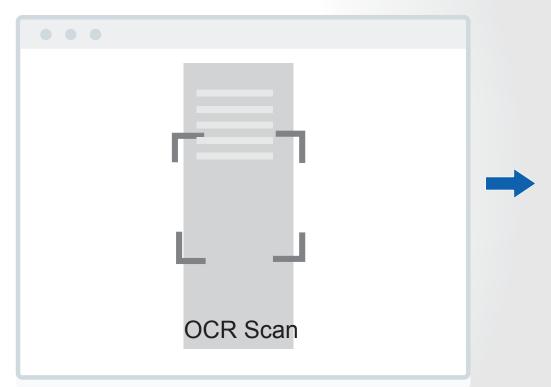
- Full Name (ID/passport)
- ID / passport no. (first 6 digits
- Phone number*



CONFIRM ID

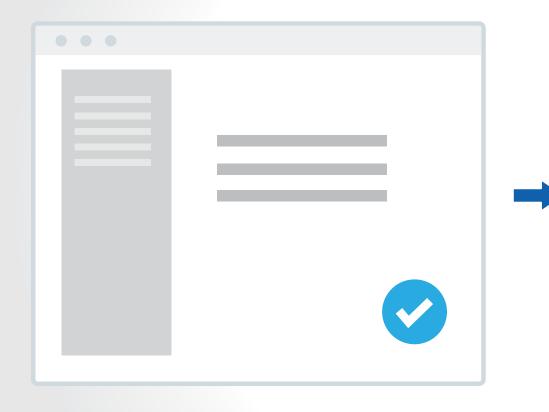


SCAN RECEIPT

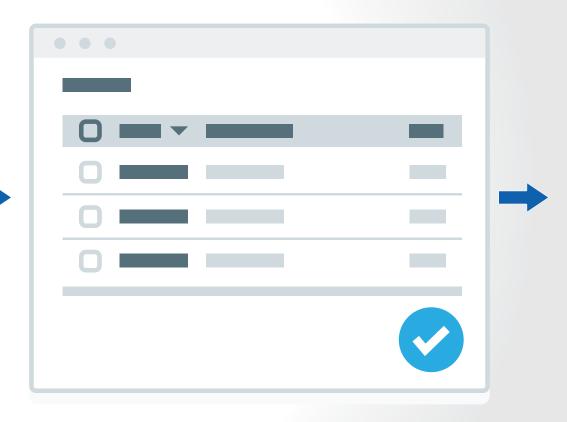




CONFIRM SCANNED INFO



TOTAL AMOUNT / NO. OF TICKETS









INBOX

EMAIL

PRINT OUT